Architecture of Workplaces 2

concept design

Complex study +Layout-concept design

-unified (A4 format, printed, written, uniform paper-bound with cover)

- 1. Examples (designer, place, year)
- 2. Site explanation, analysis

-photos, street view

-road connections

-green areas

3.	Functional	diagram	for the	chosen	program	M=1:500
		0 -			1 - 0 -	

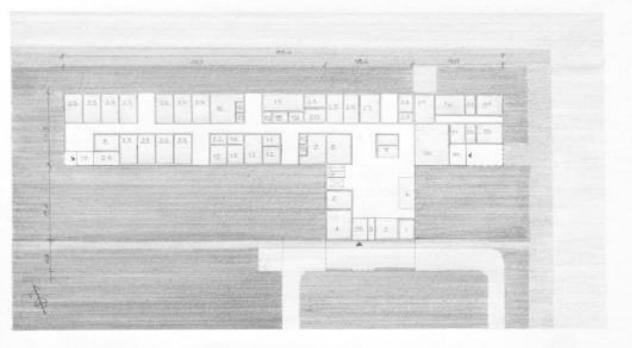
4. Site plan M=1:500

5. Disposition floor plan M=1:500

6. Schematic section M=1:500

7. Study model M=1:500





H 4 1 . 500

HELVISESLIETA

FELDINAME

- PERLEYAN District Yalls Pillian
- Derman servets
- BARAKETERSKYRA BOTT
- 8 SAMED STREET
- HYKADERSONSIN II. VEN-VITEL HELPITE
- 13. LABOR THE RESIDEN WOUNTED.
- 18 CT SLETTE.
- 19: ST SLEEPSTYD.
- SESSMILTERS WE 23 Blackburyo
- Side Drove Amount visit on the St. 1.5 Device surse
- 16 tiff verseamen
- 415
- IW.
- DECIDA
- TRANSPORTED 3%
- SENTERED, LABOR.
- SHIPPORTS HOUSE 34. Secola.
- 37.

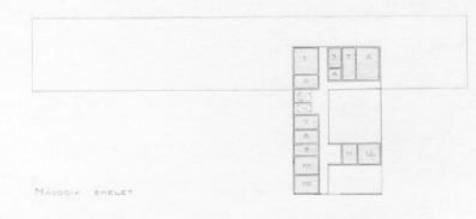
ELIND ENGLEY


- SITUATION THAT TORKETINES. TONGSTREE STREET
- 20.62184 FIGURESANIFE SCHOOL
- CHARGE PERSON REYESPEON-Market .
- BUTCHSAUTH WE PHOHEXIZORA
- STREET, SALES OF STREET HATO KY GLESOVE
- THE HOTEL SUPPRING 19 BEHODSERDS


HARDBIK SHELET

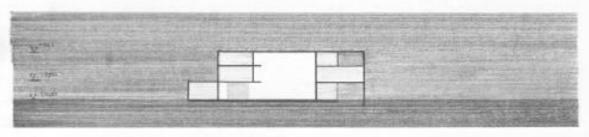
- ROXAGENTY OUTGOOD SERBYTH LUCKS ANGEST PRESIDEN
- CAGNICH-SCHOOL VARIE TANKSTO BUTBUG
- TENNITHMA
- NT BIRKS Appendigned to the INVESTIGATION OF THE AND A TO
- \$4. Buy very the witten.





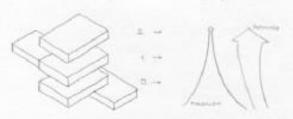






" SCHIBE EDYNIERS -STYPPERS & PORDALDH CODERWEST BERMON

MASSING EMILET, ALLANDO SZEMÉLYZET ELES CHELEY, VALTOID, DE LAS LETSZÁNS VENDÉSFORDALOM FOLDERNY MART VALTOCARD, HART EDHETER ATMACADASA, WARRADZAGA

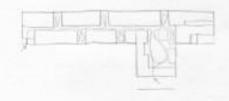


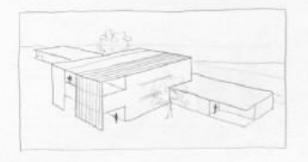
Th-sackorowrostrial

KERLEYS, ROSSIAL STREET, CHARLESTER, RESPERSAL AND THE STREET, CAMACITYCER OF THAT ASSESS. WAS TONE TOWN TOWNS ASSESSMENT STEDALISHER POMEDISM

- BUILDS TABBLES.

FURNIQUE TOWARKE TORQUIS, KÖTTTING HOVERDERED THEIR VICERALIS VANCENLAYERS A COLUMN TENERS.





M = T | 300



Required parking Places for different functions:

Office: m2/20

Trade (shop): m2/10 up to 100m2

m2/20 above 100m2

Consumer space (coffee): m2/5

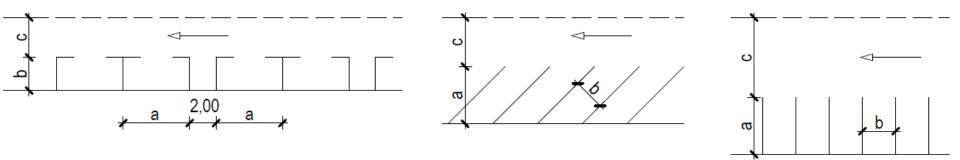
Industrial (production): m2/200

Storage: m2/1500

Entertainment: m2/50

Required sizes of parking places for cars

sizes of	Type of parking places											
	Paralell		60°-os		45°-os		90° _					
parking places	а	b	С	а	b	С	а	b	С	а	b	С
	5.00	2,50	2.00	5,70	2,50	4.00	5,20	2,50	2.50	5,50	2,50	5.00
cars	5,00 (2,00)	3,00	(5,20)	(2,30)	4,00	(4,70)	(2,30)	3,50	(5,00)	(2,30)	5,00	



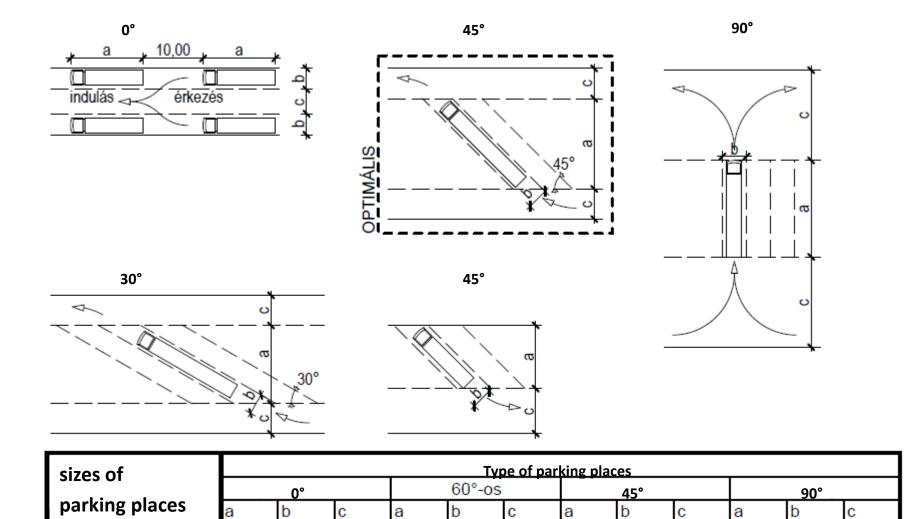
Required sizes of parking places for trucks

7,00

(6,00) (2,50)

trucks

3,00



7,20

(6,50) (3,00)

3,50

3,50

7,00

(6,20)

5,00

3,50

(3,00)

7,00

(6,00) (3,00)

4,00

3,50

6,50

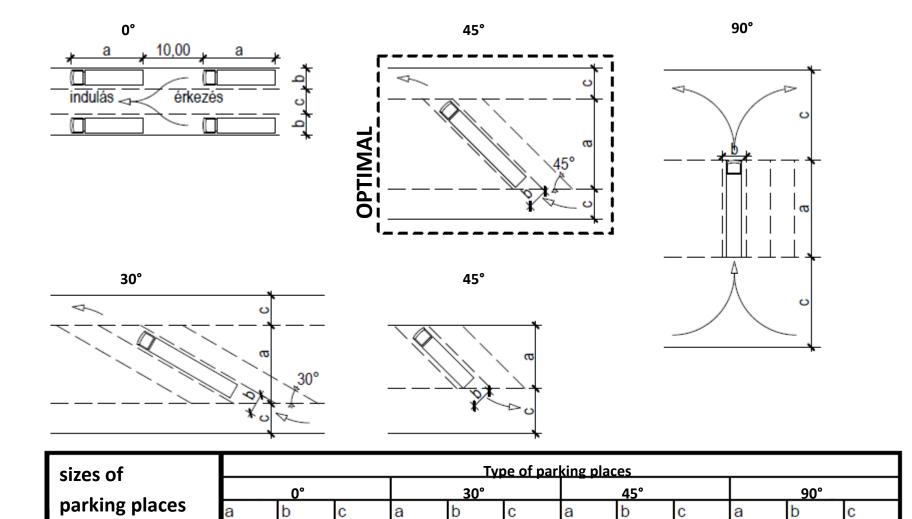
Required sizes of parking places for trucks

7,00

(6,00) (2,50)

trucks

3,00



7,20

(6,50) (3,00)

3,50

3,50

7,00

(6,20)

5,00

3,50

(3,00)

7,00

(6,00) (3,00)

4,00

3,50

6,50

Typical turning situations:

